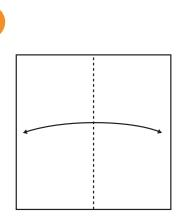
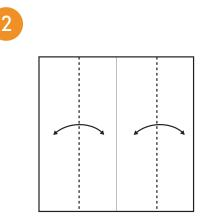
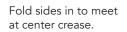
## How to Make an Origami Dress Shirt

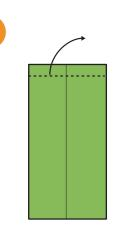
Start with a square sheet of paper.



Fold in half and unfold.

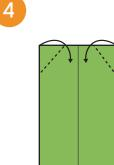







3

Fold top back along dotted line.



Fold corners inward along dotted lines.

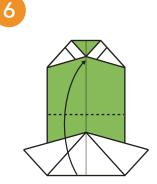


Fold bottom corners out along dotted lines.



Finished!





Fold up along dotted line. Fold should be at the point where the bottom tucks in below "collars" at top.

## How to Make an Origami Necktie

Start with a square sheet of paper.

